Concept 370x380 Wall Hung Corner Washbasin Unit 2 Door


ILLUSTRATED

E6848	Concept 370 x 380mm wall hung corner washbasin unit with two doors
E7928	Concept Arc 45cm corner washbasin, 1 taphole with overflow
B0763	Tempo single lever basin mixer

OPTIONS

B1811	Ceraflex basin mixer with pop up waste
B0671	Concept Blue small washbasin mixer 1 hole with pop-up waste
B9915	Concept Blue washbasin mixer 1 hole with pop-up waste

ILLUSTRATED PRODUCT DETAILS

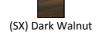


FINISH OPTIONS

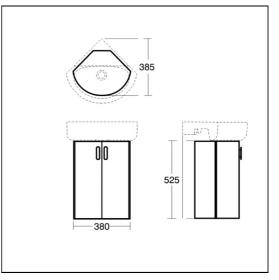




(KS) Elm







FEATURES



Standards EN 14749:2005

Special Notes

Unit is predrilled for the Concept handles that are supplied.

