SANIVITE® + T I I I I I

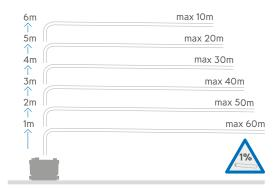
Product Ref: 6004

Ideally suited to a kitchen or utility room, Sanivite +'s powerful pump has four inlets for connection to domestic sinks or appliances. With compact dimensions, Sanivite + can be concealed in a kitchen unit or behind a demountable panel to give access for servicing.

Why choose this product?

- Ideal for hot, soapy water
- Four inlets
- Powerful, quiet pump
- Low activation level (95mm)
- Compact for concealed installation

Vertical/horizontal performance

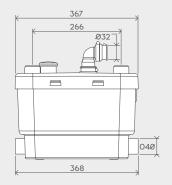


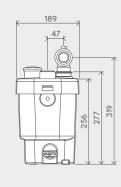












32 mm

Motor Power

400 Watts

220-240 V/50 Hz

Working Waste Water Temp

35°C max 60°C

Product Weight 6.4kg

Inlet Pipework 40mm

IP Rating IP44

Discharge height (m)

