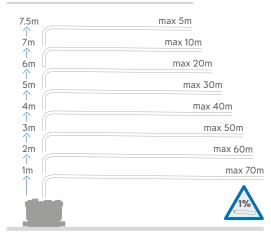
# Product Ref: 6045

Ideal for light commercial environments such as small shops, cafés, offices, bars and dental surgeries where grey waste water needs to be disposed of. Sanispeed® + deals with grey water from a shower, basin, bath, bidet, washing machine, dishwasher and sink.

## Why choose this product?

- Ideal for light commercial applications
- Low activation level (95mm)
- Robust motor
- Four inlets two side entries and two cover entries
- Working temperature of 35°C. Will handle up to 75°C for short periods
- Meets European standard EN12050-2
- Carbon filter included to neutralise odours

#### Vertical/horizontal performance



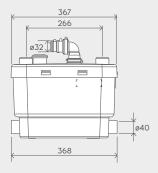


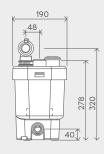
Up to 5 years warranty











### Discharge Pipework

-				 	
3	2n	nm			

Motor Power

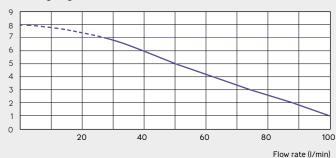
400 Watts

Voltages 220-240 V/50 Hz

Working Waste Water Temp

35°C/Max 75°C (intermittent)

Discharge height (m)



Product Weight

6.4kg

Inlet Pipework 40mm

**IP** Rating IP44