PRESSURE REDUCING VALVES WITH GAUGE

Static and dynamic pressure control

inta



Introduction

Inta's Pressure Reducing Valves (PRV) with static and dynamic pressure control are designed to reduce fluid pressure to optimal system levels and to maintain that level, preventing damage to system components located downstream of the PRV.

Featuring our new, high temperature, easy to service our PRV's compact design means they can be used even in areas where space is limited.

All PRV's larger than 22mm and 3/4" are supplied with a 'dial up' head, meaning the valve can easily be set by hand, without the use of a tool.

- Available in 15 54mm and 1/2" 2"
- WRAS* approved
- Easy to service high temperature cartridge
- Featuring our new 'dial up' head
- AISI 304 stainless steel cartridge filter
- Supplied with a pressure gauge
- Conforms to BS EN 1567
- Controls both static and dynamic pressure
- Designed for both domestic & commercial use

Product Range

drop tight pressure reducing valves	Code
15mm pressure reducing valve with gauge	PRV22331510.1
22mm pressure reducing valve with gauge	PRV22332210.1
1/2" pressure reducing valve with gauge	PRV2205000G.1
³ / ₄ " pressure reducing valve with gauge	PRV223307500G.1

compression dial up pressure reducing valves 28mm pressure reducing valve with gauge 35mm pressure reducing valve with gauge 42mm pressure reducing valve with gauge 54mm pressure reducing valve with gauge

screwed iron dial up pressure reducing valves 1" pressure reducing valve with gauge 1"1/4 pressure reducing valve with gauge 1"1/2 pressure reducing valve with gauge 2" pressure reducing valve with gauge PRV22334210.1 PRV22335410.1 PRV223310000G.1

PRV22332810.1 PRV22333510.1

PRV223312500G.1 PRV223315000G.1 PRV22332000G.1



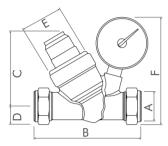
inta

PRESSURE REDUCING VALVES WITH GAUGE

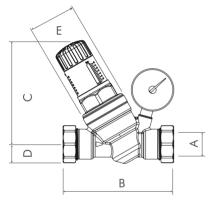
Technical Specification

Max inlet pressure (static)	16 Bar
Adjustable pressure range	0.5 - 6.0 Bar
Min Inlet Pressure	0.5 Bar
Max Inlet Temperature	80°C
Factory set pressure	3.0 bar

Dimensions

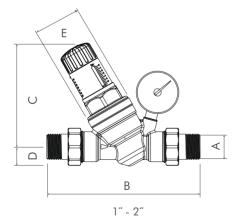


Α	В	С	D	E
15mm	103	75	19	46
22mm	107	77	19	46
1/2"	75	76	18	46
3/4"	78	77	16	46



А	В	с	D	E
28mm	131	134	25	61
35mm	138	137	28	61
42mm	148	142	30	61
54mm	155	146	38	61

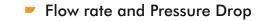
28mm - 54mm

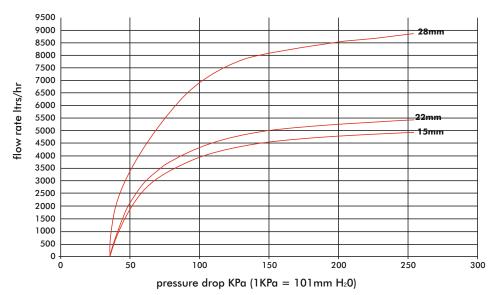


Α	В	С	D	E
1"	199	134	24	61
1 1/4"	217	138	30	61
1 1/2"	236	144	37	61
2"	269	146	47	61

inta

PRESSURE REDUCING VALVES WITH GAUGE





these values are obtained with: Inlet pressure 8 bar and outlet pressure 3 bar



